UNIVERSITY OF TENNESSEE AT CHATTANOOGA

SPONSORED PROGRAM ACTIVITY

QUARTERLY REPORT



TABLE OF CONTENTS

INTRODUCTION	3
UTC SPONSORED PROGRAMS – QUARTERLY AWARD COMPARISON	4
UTC SPONSORED PROGRAMS – QUARTERLY PROPOSAL COMPARISON	5
UTC SPONSORED PROGRAMS –AWARDS FY18/FY19 COMPARISON	6
UTC SPONSORED PROGRAMS – PROPOSALS FY18/FY19 COMPARISON	
COLLEGE OF ARTS & SCIENCES – AWARDS FY18/FY19 COMPARISON	8
COLLEGE OF ARTS & SCIENCES – PROPOSALS FY18/FY19 COMPARISON	9
GARY W. ROLLINS COLLEGE OF BUSINESS – AWARDS & PROPOSALS FY19	10
COLLEGE OF ENGINEERING & COMPUTER SCIENCE – AWARDS FY18/FY19 COMPARISON	11
COLLEGE OF ENGINEERING & COMPUTER SCIENCE – PROPOSALS FY18/FY19 COMPARISON	
COLLEGE OF HEALTH, EDUCATION, & PROFESSIONAL STUDIES – AWARDS FY18/FY19 COMPARISON	13
COLLEGE OF HEALTH, EDUCATION, & PROFESSIONAL STUDIES – PROPOSALS FY18/FY19 COMPARISON	
ACADEMIC ADMINISTRATION – AWARDS FY18/FY19 COMPARISON	15
ACADEMIC ADMINISTRATION – PROPOSALS FY18/FY19 COMPARISON	16
LISTING OF AWARDS & PROPOSALS BY INVESTIGATOR*	17
OFFICE OF RESEARCH AND SPONSORED PROGRAMS	23

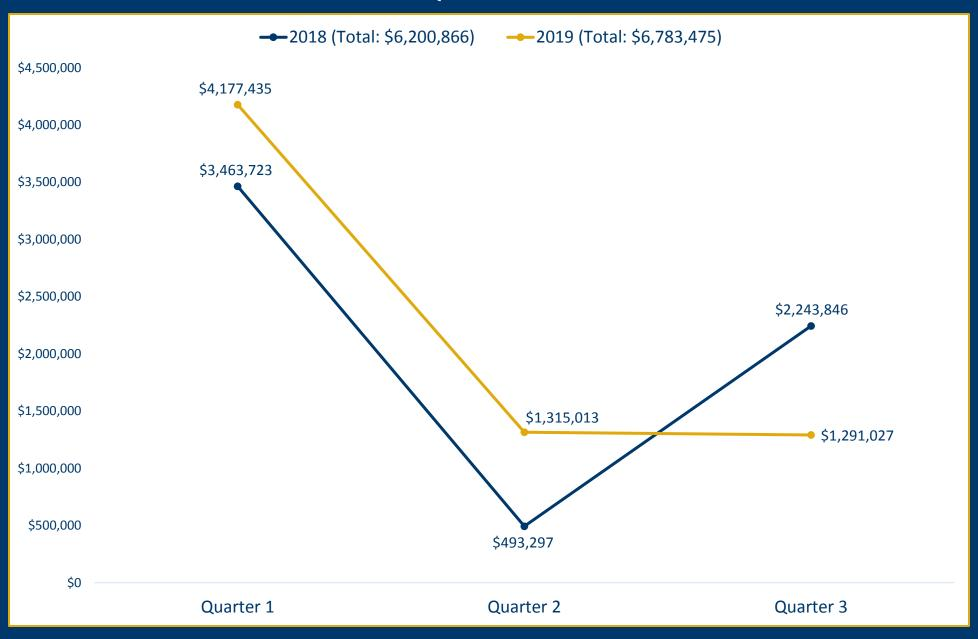
INTRODUCTION

THIRD QUARTER: JULY 1, 2018 - MARCH 31, 2019

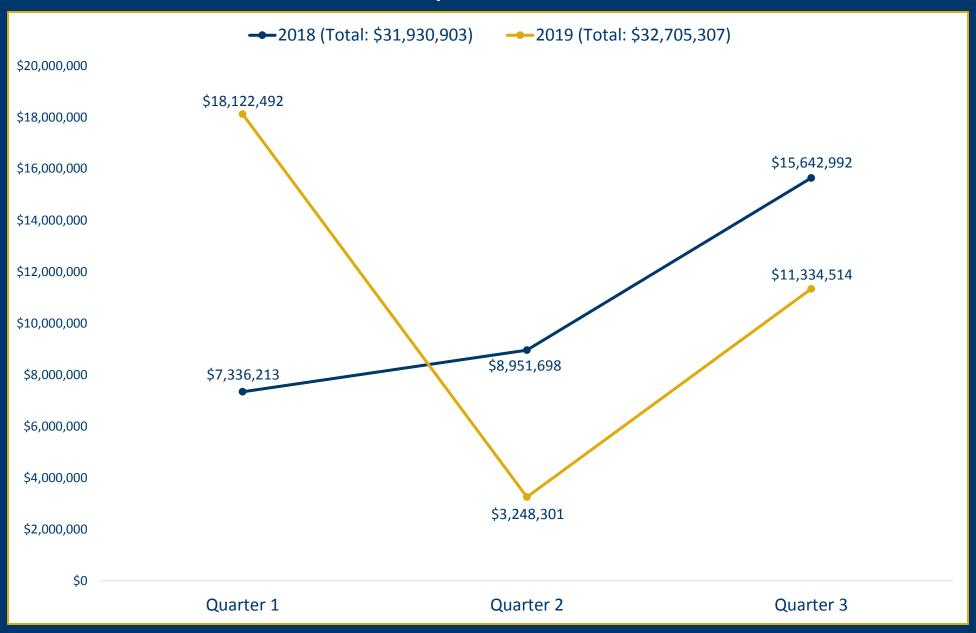
The information contained in this report is drawn from the Cayuse database and provides comparisons of the amounts of external funding for the third quarter of FY 18 and FY 19. This report includes all proposals and awards that were reported and approved by March 31, 2019. Proposals submitted for internal routing but not yet approved and awards not fully processed as of March 31st will be included in future quarterly reports. If any of the information in this report does not correspond to your records or you have general questions or inquiries, please notify orsp@utc.edu.



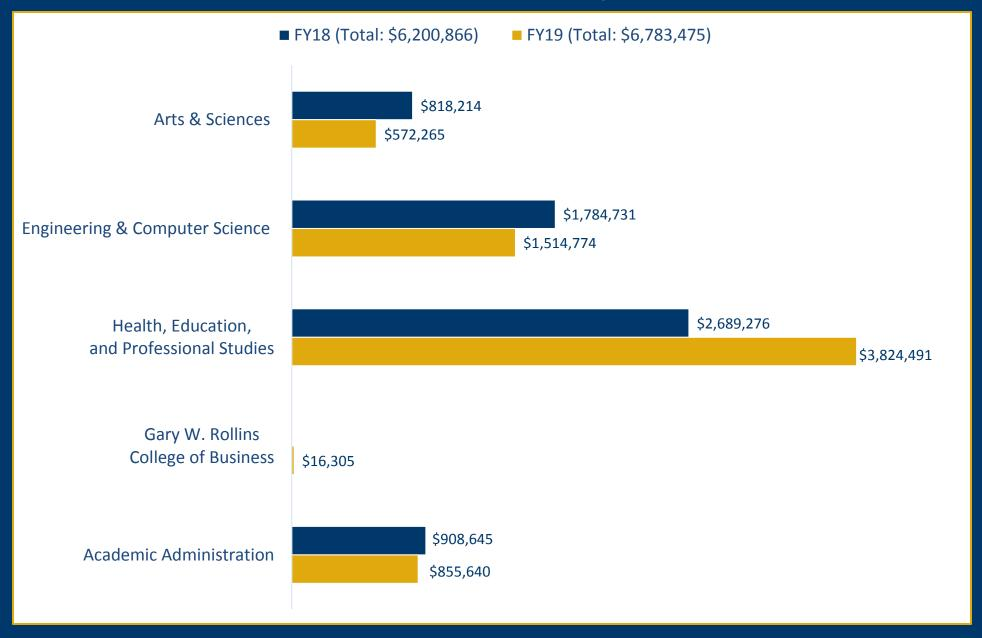
UTC SPONSORED PROGRAMS – QUARTERLY AWARD COMPARISON



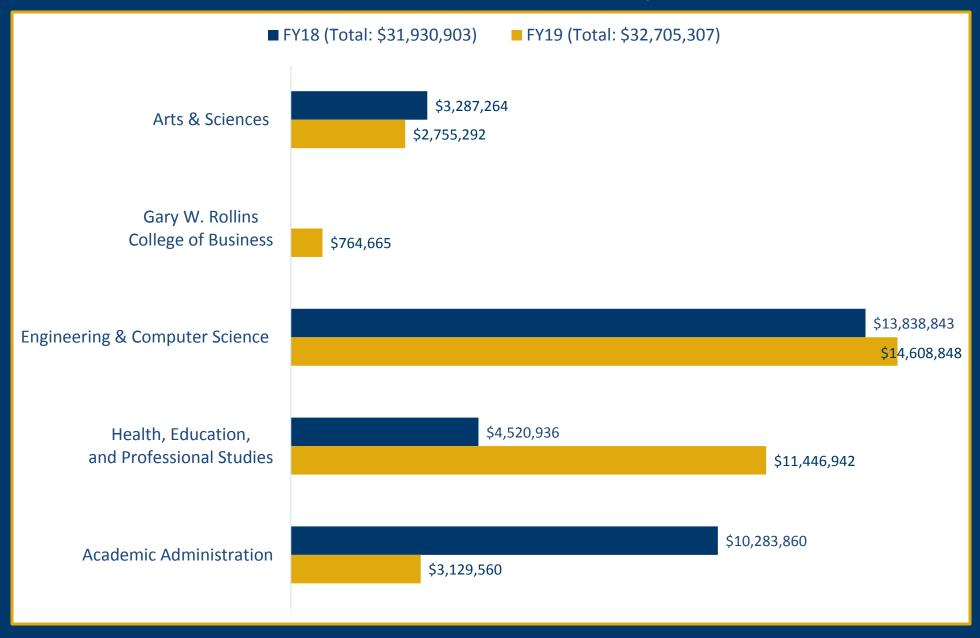
UTC SPONSORED PROGRAMS – QUARTERLY PROPOSAL COMPARISON



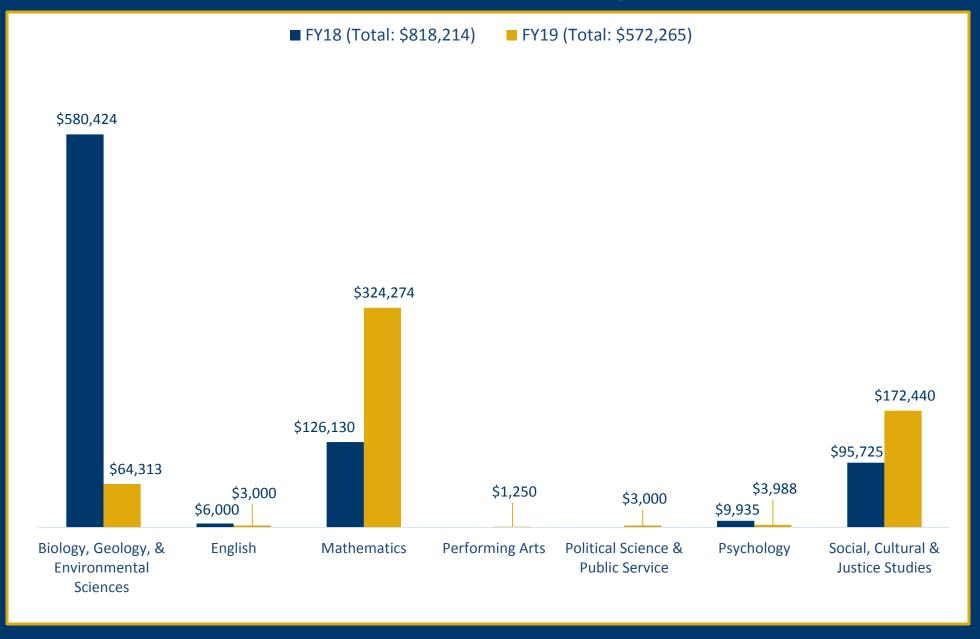
UTC SPONSORED PROGRAMS – AWARDS FY18/FY19 COMPARISON



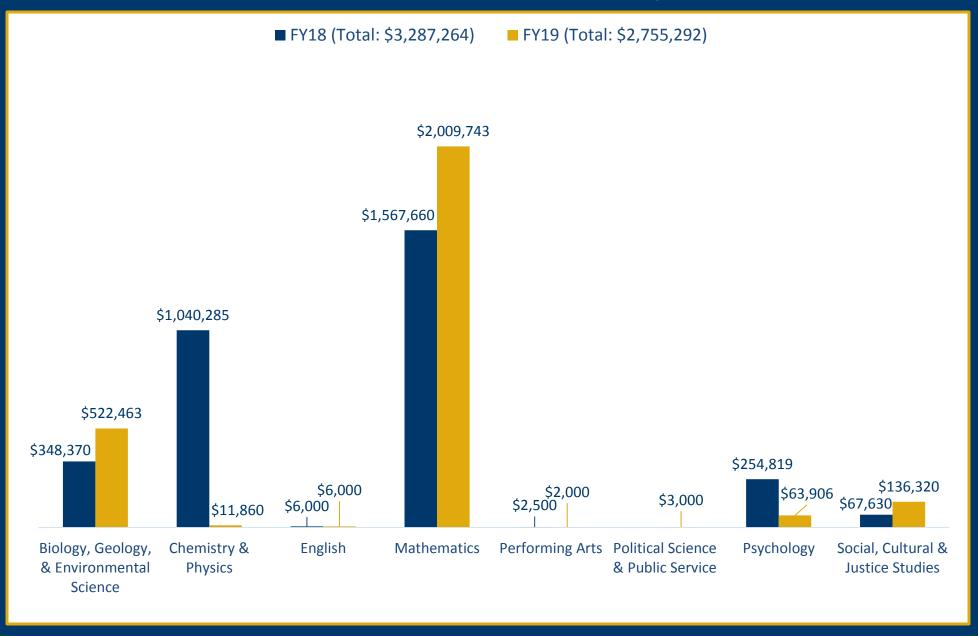
UTC SPONSORED PROGRAMS – PROPOSALS FY18/FY19 COMPARISON



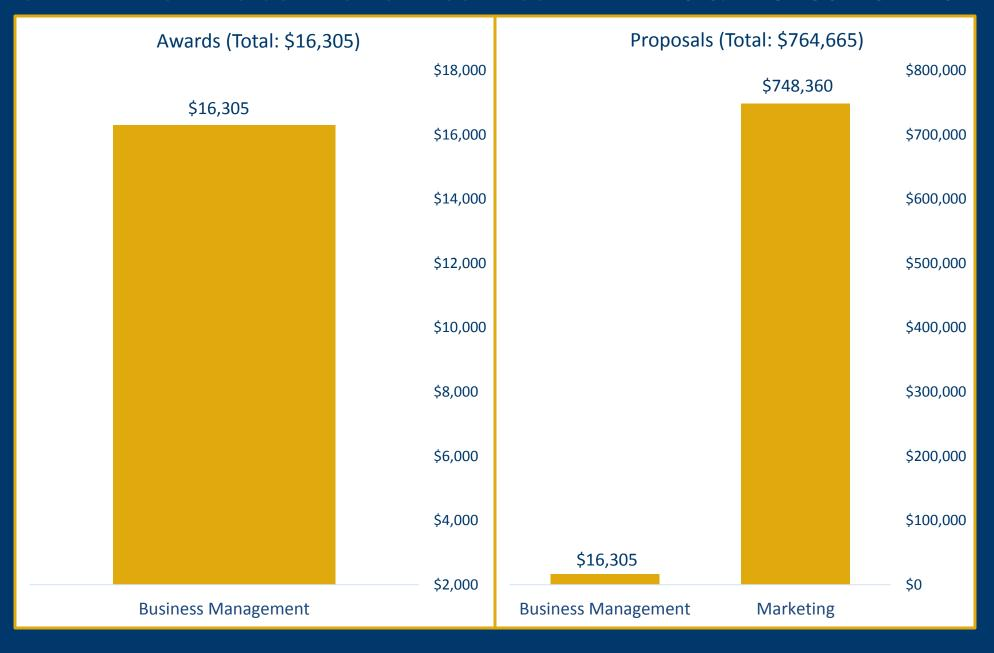
COLLEGE OF ARTS & SCIENCES – AWARDS FY18/FY19 COMPARISON



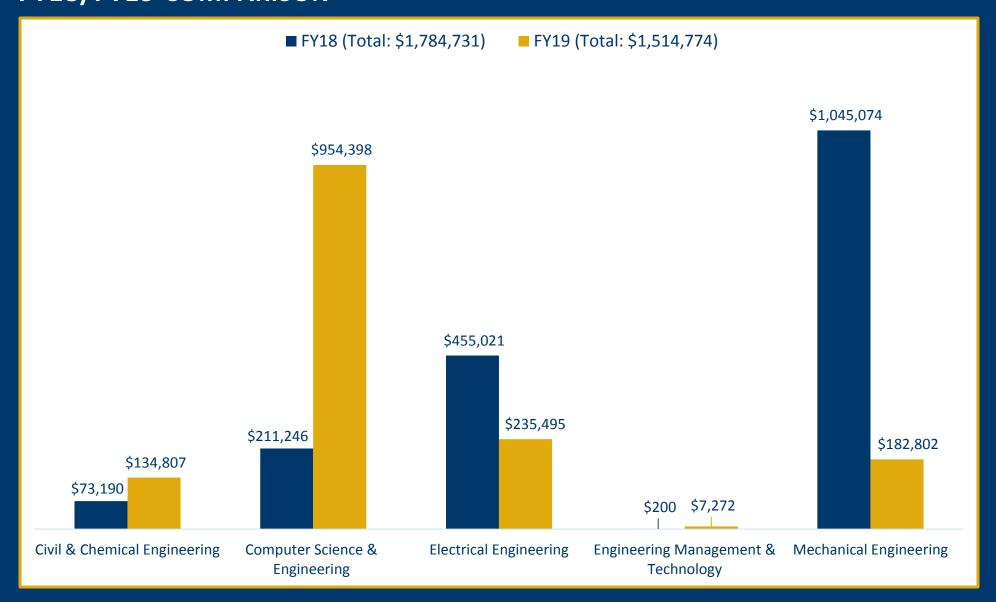
COLLEGE OF ARTS & SCIENCES – PROPOSALS FY18/FY19 COMPARISON



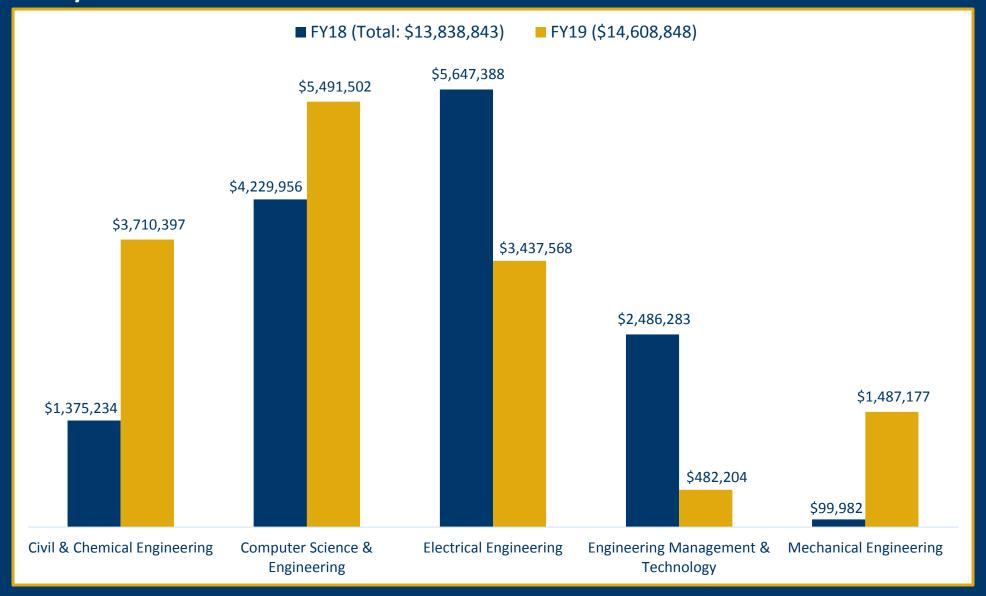
GARY W. ROLLINS COLLEGE OF BUSINESS – AWARDS & PROPOSALS FY19



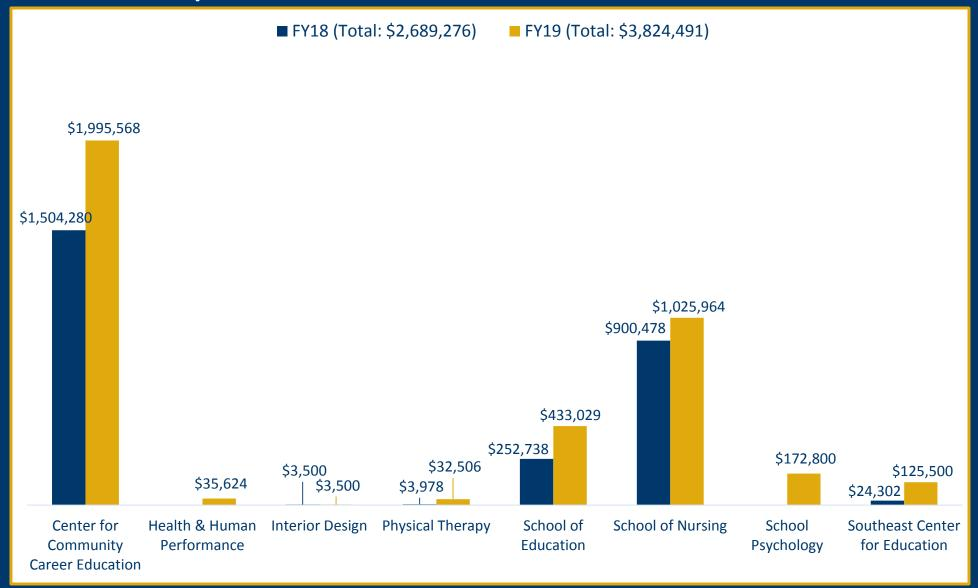
COLLEGE OF ENGINEERING & COMPUTER SCIENCE – AWARDS FY18/FY19 COMPARISON



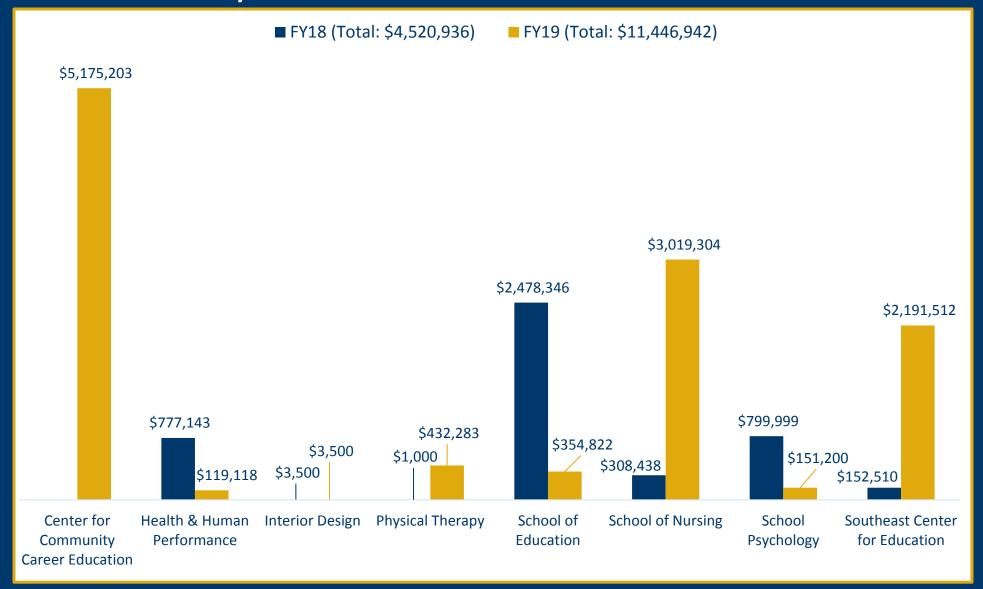
COLLEGE OF ENGINEERING & COMPUTER SCIENCE – PROPOSALS FY18/FY19 COMPARISON



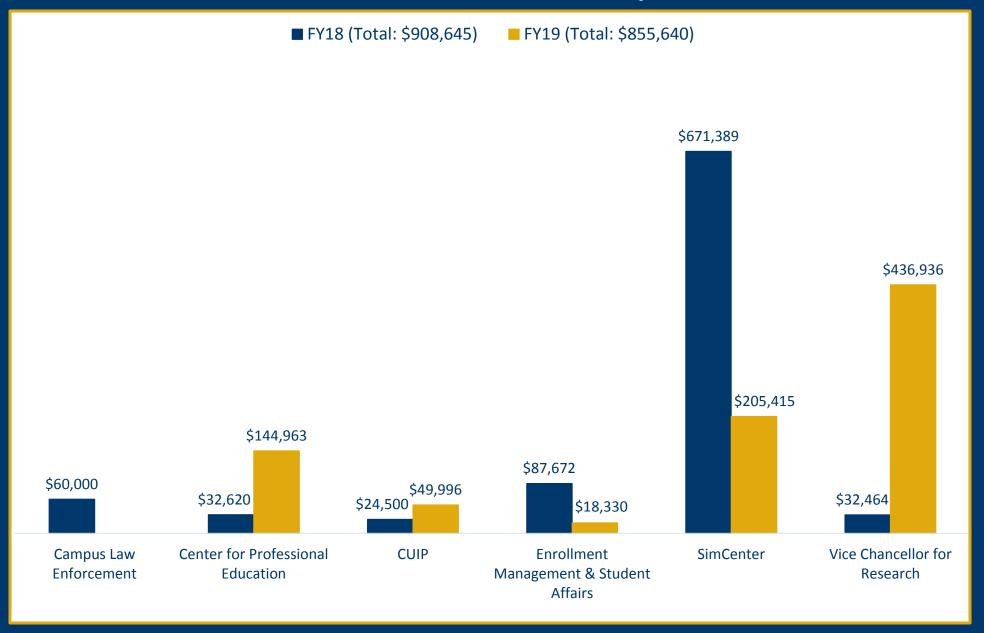
COLLEGE OF HEALTH, EDUCATION, & PROFESSIONAL STUDIES – AWARDS FY18/FY19 COMPARISON



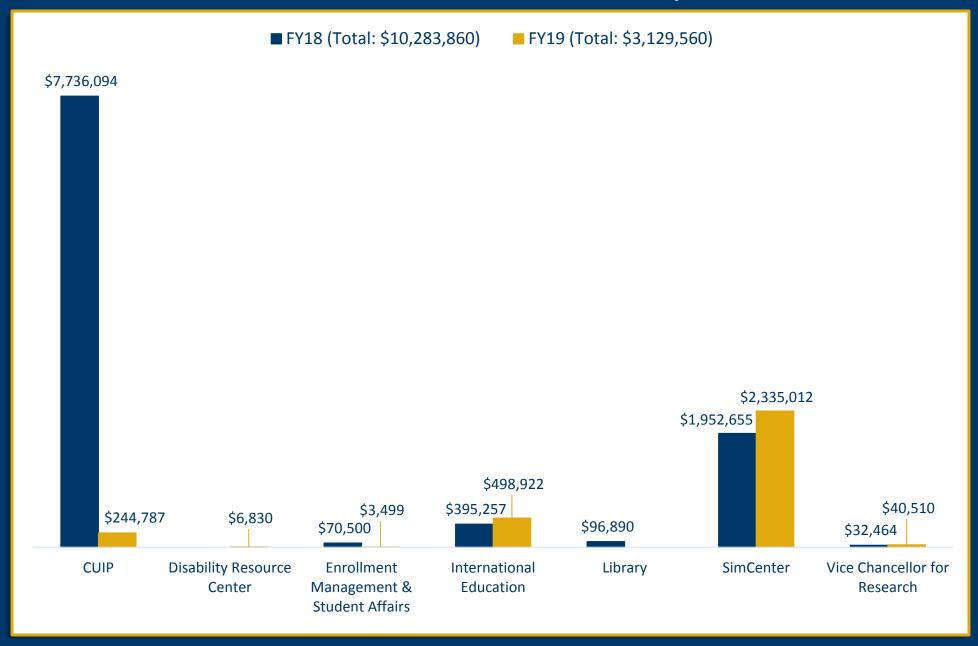
COLLEGE OF HEALTH, EDUCATION, & PROFESSIONAL STUDIES – PROPOSALS FY18/FY19 COMPARISON



ACADEMIC ADMINISTRATION – AWARDS FY18/FY19 COMPARISON



ACADEMIC ADMINISTRATION – PROPOSALS FY18/FY19 COMPARISON



LISTING OF AWARDS & PROPOSALS BY INVESTIGATOR*

INVESTIGATOR	TOTAL AWARD AMOUNT	TOTAL AWARD COUNT	AWARD COLLABORATIONS	TOTAL PROPOSAL AMOUNT	TOTAL PROPOSAL COUNT	PROPOSAL COLLABORATIONS
Abrha, Wolday				\$84,298	1	1
Adsit, Karen						1
Ahmed, Raga				\$595 <i>,</i> 936	1	
Albu, Titus						1
Arabshahi, Abdollah						2
Ashmore, Pamela				\$13,028	1	
Auchter, Jessica	\$2,000	1		\$2,000	1	
Baggett, Robert	\$7,272	1		\$7,272	2	1
Bao, Feng	\$41,615	1				
Barbosa, Jose					1	1
Bathi, Jejal Reddy	\$19,998	1		\$245,838	3	
Baxley, Joel			3			3
Beasley, Deanna			1			1
Black, Kristen	\$3,988	1		\$3,988	3	
Boyd, Jennifer			1	\$7 <i>,</i> 666	1	1
Boykin, Twyler	\$315,155	2				
Bridges, Keith	\$289,514	1				
Brockman, Beverly				\$748,360	1	
Brownlee, Belinda	\$53,563	1				
Bulmer, Bryan	\$1,000	2		\$1,000	2	
Bumphus, Victor	\$33,000	1		\$33,000	1	
Byard, Benjamin						1
Carver, Ethan						1
Clark, Amanda						4
Cole, Sandra	\$14,962	1		\$14,962	1	
Colvin, Michael					3	
Colston, Marisa			1			1
Craddock, Hill	\$5,230	1		\$5,230	1	

INVESTIGATOR	TOTAL AWARD AMOUNT	TOTAL AWARD COUNT	AWARD COLLABORATIONS	TOTAL PROPOSAL AMOUNT	TOTAL PROPOSAL COUNT	PROPOSAL COLLABORATIONS
Crittenden, Courtney						1
Danquah, Michael				\$457,260	5	
Dierenfeldt, Rick				\$50,000	1	
Dittmar, Angela			1			3
Dooley, Robert						3
Dumas, Joseph						1
Eaves, Elizabeth			1			1
Eigenberg, Helen			1			1
Ellington, Lucien	\$83,597	1		\$83,597	1	
Elliott, Louie				\$14,950	1	1
Elliott, Trevor				\$580,949	2	2
Ellis, Jennifer				\$178,825	1	3
Eltom, Ahmed						1
Fell, Nancy				\$399,777	1	1
Fleming, Rachel						2
Foerder, Preston				\$59,918	1	
Fomunung, Ignatius			1	\$247,223	2	5
Ford, Joseph	\$1,250	1		\$2,000	2	
Freeman, Shamira			1			1
Freeman, Yancy					1	
Freeze, John	\$144,963	3			1	
Gao, Culian						3
Garland, Tammy						1
Gholston, Shirl	\$313,396	1				
Giles, David			3	\$217,630	1	6
Graef, John						1
Grant, Jeffrey			2			
Guess, Pamela	\$172,800	1		\$151,200	2	
Gunasekera, Sumith				\$99,774	1	1
Guo, Haobo						1

INVESTIGATOR	TOTAL AWARD AMOUNT	TOTAL AWARD COUNT	AWARD COLLABORATIONS	TOTAL PROPOSAL AMOUNT	TOTAL PROPOSAL COUNT	PROPOSAL COLLABORATIONS
Guo, Zibin	\$100,000	1			1	2
Hanks, June	\$2,506	1		\$2,506	2	
Harris, Bradley			1	\$662,534	2	1
Harris, Lee			3			2
Harrison, Lisa			1			1
Hathaway, Elizabeth						1
Hayes, Loren				\$263,357	1	
Heath, Gregory			1		1	1
Hereth, Ethan						3
Hill, Linda	\$55,989	1				
Hinkle, Linda				\$2,499	1	
Holcombe, Jenny			2			2
Holmes, Squoia						1
Hossain, Azad			2		2	2
Howard-Baptiste,				\$5,400	1	2
Shewanee						
Huckabay, Hunter	\$752,523	1		\$5,160,241	1	
Hungenberg, Eric	\$25,709	1		\$25,709	1	
Ibrahim, Hamdy				\$20,963	1	
Jackson, Joanie			2			
Jain, Hemant	\$16,305	1		\$16,305	1	1
Kandah, Farah				\$699,599	2	5
Kemplin, Katharine				\$152,014	2	
Kendall, Catherine	\$3,500	1		\$3,500	2	
Kim, Jisook			1			2
Kim, Seong Dae				\$180,394	1	
Kizza, Joseph				\$495,577	1	2
Klug, Hope			1			4
Kong, Lingju				\$257,720	1	1
Kovach, Margaret						1

INVESTIGATOR	TOTAL AWARD AMOUNT	TOTAL AWARD COUNT	AWARD COLLABORATIONS	TOTAL PROPOSAL AMOUNT	TOTAL PROPOSAL COUNT	PROPOSAL COLLABORATIONS
Leasi, Francesca			1			2
Ledoan, Andrew	\$282,659	1		\$508,429	2	
Levine, David	\$30,000	1	2	\$30,000	1	6
Liang, Yu			2	\$1,905,235	3	1
Loveless, Thomas	\$118,846	2		\$1,156,386	8	1
Mann, Reinhold					1	1
Margraves, Charles	\$29,975	1		\$44,199	3	3
Marlow Ormsby, Sherry			1			2
Mayes, Keith			1			1
McAllister, Deborah	\$33,861	1		\$31,829	2	
McCullogh, Claire				\$392,503	1	
McGuffee, Karen			1			2
McLean, Aldo						2
Melnik, Jeffrey			1			1
Melnik, Laurie	\$125,500	4		\$2,191,512	5	
Mix, Charles	\$36,936	4		\$33,708	9	2
Moody, Dana			1			2
Mummert, Michele			1			
Murley, Renee	\$315,571	3		\$60,571	1	
Newman, James			1	\$737,077	1	
Nichols, Roger			1			2
Noe, Marcia	\$3,000	1		\$6,000	1	
Ofoli, Abdul				\$1,247,670	1	
Oglesby, Carol	\$12,000	1	1		1	1
Oliver, Michelle			1			1
Onyango, Mbakisya	\$114,809	1		\$798,620	5	5
Owino, Joseph			1	\$195,524	1	7
Pack, Daniel	\$116,649	2		\$437,576	4	

INVESTIGATOR	TOTAL AWARD AMOUNT	TOTAL AWARD COUNT	AWARD COLLABORATIONS	TOTAL PROPOSAL AMOUNT	TOTAL PROPOSAL COUNT	PROPOSAL COLLABORATIONS
Palchoudhury,			1	\$366,732	2	3
Soubantika						
Panagiotou, Eleni				\$304,567	2	2
Park, Han Jung				\$6,860	1	1
Peyer, Karissa				\$78,094	1	1
Piazza, Lisa				\$6,802	1	
Pienkos, Jared				\$5,000	3	
Policastro, Christina	\$39,440	1		\$40,292	2	1
Qin, Hong	\$900,996	2		\$359,971	2	2
Rasouli Disfani, Vahid						3
Reising, Donald						1
Rigler, Michelle	\$5,330	1		\$6,830	1	
Roache, Amber	\$836,875	2		\$2,729,974	1	
Romagni, Joanne	\$400,000	4				
Sandefur, Sarah			1			1
Sartipi, Mina	\$49,996	1		\$244,787	2	6
Schmidt, Charlene						2
Schwab, David						1
Shaw, Joey	\$39,004	2	2	\$8,500	1	1
Simms-Roberson, Priscilla	\$4,000	1		\$5,000	1	2
Sisworahardjo, Nurhidajat						1
Skjellum, Anthony	\$205,415	3		\$2,335,012	10	4
Smith, Christine	\$120,000	1	1	\$120,000	1	1
Sokolov, Alexandr	. ,			\$85,254	1	2
Spratt, Henry	\$20,079	2	1	\$20,080	4	3
Sreenivas, Kidambi	\$28,795	1	2	\$28,795	3	2
Stoutenberg, Marcus	\$9,915	1		\$9,915	1	
Suzuki, Takeo				\$498,922	3	

INVESTIGATOR	TOTAL AWARD AMOUNT	TOTAL AWARD COUNT	AWARD COLLABORATIONS	TOTAL PROPOSAL AMOUNT	TOTAL PROPOSAL COUNT	PROPOSAL COLLABORATIONS
Tanis, Craig			1	\$218,267	1	4
Taylor, Thaddeus						1
Trivette, Shawn			1			2
Vann, Karen	\$256,455	1				
Wang, Endong				\$124,986	1	3
Wang, Jin			1	\$258,667	1	3
Warren, Amye						1
Webster, Robert	\$124,032	3		\$60,244	3	1
Weerasena, Lakmali				\$580,586	2	
Wick, Kristina	\$9,100	1		\$12,316	1	
Wintersieck, Amanda	\$1,000	1	1	\$1,000	2	1
Wu, Dalei			1	\$433,069	1	6
Wu, Weidong			1	\$736,666	2	6
Xie, Mengjun			1	\$349,921	2	4
Yang, Li	\$53,402	1		\$637,360	6	4
Yang, Sungwoo						1
Yang, Wang Yong						1
Zelin, Alexandra			1			2
Grand Total	\$6,783,475	79	62	\$32,705,307	185	214

^{*}FOR MONTHLY REPORTS LISTING PROJECTS AND AMOUNTS - PLEASE REFER TO OUR <u>SPONSORED PROGRAM ACTIVITY BLOG!</u>

OFFICE OF RESEARCH AND SPONSORED PROGRAMS



109 RACE HALL

(423) 425-4431 www.utc.edu/orsp

Meredith Perry

Executive Director (423) 425-2232 meredith-perry@utc.edu

Angie Johnson

Assistant Director (423) 425-5399 angie-johnson@utc.edu

Todd Doman

Grant Specialist (423) 425-5868 todd-doman@utc.edu

Sam Stanley

Grant Specialist (423) 425-4168 sam-stanley@utc.edu

Tracey Woodbury

Contract Specialist (423) 425-5968 tracey-woodbury@utc.edu

Terri Bearbower

Research Office Manager (423) 425-1743 terri-bearbower@utc.edu